



with SEDEO<sup>®</sup> PRO ADVANCED<sup>™</sup>



Rev:12/2022 Valid:12/2023

# ORDER FORM

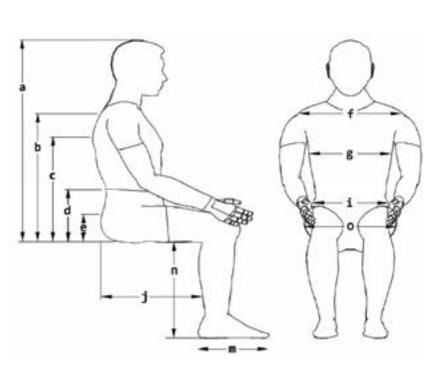
CE

Errors and omissions excepted.

<b>Billing A</b>	Idress Or Cust	tomer-l	D	Shipping Address		Identical To Bill	ling Address
CID:				CID:			
Name:				Name:			
Street:				Street:			
Town/PC:				Town/PC:			
E-Mail:				E-Mail:			
Phone:				Phone:			
Order Info	ormation			User Weight			
Order	Calculation		Built-4-Me®	User Weight Capacity:	120 kg		
Purchase Orc	er No.:			User Weight:		kg	
<b>Art. no.:</b> 0700 0700-UP F: 2320	I-UP M: 2320070M-000, 070F-000		Reimbursement Code: xxx	Base F	rice	€XX.	XXX,
Order Date:	Day	Month	Year				-

# **Client Measurements**

a)	Top of head to seat	mm
b)	Top of shoulder to seat	mm
c)	Underarm to seat	mm
d)	Elbow to seat	mm
e)	Top of pelvis to seat	mm
f)	Shoulder width	mm
g)	Trunk width	mm
i)	Hip width	mm
j)	Actual sitting depth	mm
m)	Foot length	mm
n)	Lower leg length	mm
o)	Actual seat width	mm



# Seating Specifications

		Seat Type	SEDEO PRO ADVANCED UP
Typical WC Weight	Without Batteries 114 kg	Seat Size Range	Width 380-560 mm, Depth 400-540mm
Typical WC Weight	With Batteries 160 kg	Seat to Floor Height Range	450 - 480 mm
Power Seating	22° of CG Tilt And Power Recline	With 180 mm Mechanical Shear	Reduction / 200 mm Seat Elevator

MWD Base Specifications			
User Weight Capacity	120 kg	Drive Wheels	14" Drive Wheels (Black)
Base Size	Width Min. 622 mm	Tires / Castors	6" Front / 6" Rear (Black)
Drive Control	R-Net PM 90A/120A (Expandable)	Charger	8 A Dual Mode Charger
Driving Range	Up To 40 km	Battery Size	60 And 80 Ah Batteries
Drive Motors	4-Pole 6 kph, Options 8, 10 And 12.5 kph	Colour Accents	7 Colour Accents
Ground Clearance	90 mm	Frame Colour	Black

FWD Base Specifica	FWD Base Specifications			
<b>User Weight Capcity</b>	120 kg	Drive Wheels	14" Drive Wheels (Black)	
Base Size	Width Min. 640 mm	Tires / Castors	9" Rear (Black)	
Drive Control	R-Net PM 90A/120A (Expandable)	Charger	8 A Dual Mode Charger	
Driving Range	Up To 40 km	Battery Size	60 And 80 Ah Batteries	
Drive Motors	4-Pole 6 Kph, Options 8, 10 And 12.5 Kph	Colour Accents	7 Colour Accents	
<b>Ground Clearance</b>	71 mm	Frame Colour	Black	

QUE000008	Q700-UP M (MWD Base Chair)	XX>
QUE000016	Q700-UP F (FWD Base Chair)	XX>
Motor Pa	ickage	€
QUE180009	4-Pole Motor, 6 kph / 4 mph (8 kph Motor With Reduced Speed) Motors optimised only for use with QUE110003 Power Module , R-Net, 90A	XX
QUE180010	4-Pole Motor, 8 kph / 5 mph Motors optimised only for use with QUE110003 Power Module , R-Net, 90A	XX
QUE180007	4-Pole Motor, 10 kph / 6.5 mph If FWD selected: highly recommended with Traction Control System Motors optimised only for use with QUE110004 Power Module , R-Net, 120A	XX
QUE180008	4-Pole Motor, 12.5 kph / 8 mph Motors optimised only for use with QUE110004 Power Module , R-Net, 120A, if FWD selected: only in combination with Traction Control System	XXX
Tracking		€
QUE110009	Traction Control System For R-Net (GYRO Technology)	XX
QUE110014	Omit Traction Control System For R-Net	XX
Drive W	neels (C)	€
QUE070032	Drive Wheel, 14", Pneumatic, V-Type, Black	XX
QUE070031	Drive Wheel, 14", Solid, V-Type, Black	XX
QUE070034	Drive Wheel, 14", Pneumatic, Knobbly, Black	XXX
QUE070033	Drive Wheel, 14", Solid, Knobbly, Black	XX
Castor W	/heels @	
MWD Bas	e de la constante de	
QUE080206	Castor Wheel, 6", Solid, Black	XX
FWD Base		
	Castor Wheel, 9", Solid, Black	XX
QUE080211	Castor Wheel, 9", Pneumatic, Black	XX
Mudgua	rds (FWD Only) ල්	€

QUE010007	Mudguard, Drive Wheel	XXX,-
QUE010008	Mudguard, Castor Wheel, 9"	XXX,-

BA	SE		
	Colour Ac	cents	€
	QUE140005	Apple Green (RAL 110 70 77)	-
	QUE140004	Black (RAL 9005)	_
	QUE140003	Blue (RAL 260 40 45)	-
	QUE140006	Orange (RAL 060 60 80)	-
	QUE140002	Red (RAL 040 40 67)	-
	QUE140007	Silver (RAL 9006)	-
	QUE140001	White (RAL 9010)	-
			-

	D Lights	s & Indicators 🔘	€
QUE	E110201	LED Light and Indicator QUE110031 Lighting Module, R-Net LM required Approved for road use	XXX,-
QUE		LED Fender Light QUE110031 Lighting Module, R-Net LM required, Fender Light - Not road approved and without indicators	XXX,-
QUE	E110209	Omit Light And Indicator	XXX,-

Seat He	eights Measured from front of seat pan to floor. Obtain quote to verify seat-to-floor heights.	€
SH45	450 mm Only with QUE160001 battery, 60 Ah, Gel, Maintenance-Free In case of FWD base, not with SD 520mm & SD 540mm	_
SH465	465 mm In case of FWD base, not with SD540 mm	-
SH48	480 mm	-

Batterie	es & Chargers 🕜	€
Batteries	5	
QUE160001	Battery, 60 Ah, Gel, Maintenance-Free	XXX
QUE160005	Battery, 80 Ah, Gel, Maintenance-Free Only with battery charger 220 V / 10 A to reduce reloading time	XXX
QUE160009	Omit Batteries	XXX
Chargers	5	
QUE160101	Charger, Automatic, 220 V / 8 A	XXX
QUE160100	Charger, Automatic, 220 V / 8 A, UK	XXX
QUE160102	Charger, Classic, 220 V / 8 A, IP54	XXX
QUE160104	Charger, Automatic, 220 V / 10 A	XXX
QUE160103	Charger, Automatic, 220 V / 10 A, UK	XXX
QUE160109	Omit Charger	XXX

# **POWERED SEATING**

Power S	eating Options 🔘	€
QUE130010	Stand-Up Seat, Powered	-
	Posterior Tilt, Powered, 0° - 22°	-
	Anterior Tilt, Powered, 0° - 80°	-
	Seat Elevator, Powered, 200 mm	-
Backres	Frame Type	£
QUE030047	Backrest Frame Type, Powered Recline, 90° - 175° With 180 mm Mechanical Anti-Shear	-
Back Cu	shion Type	€
SEDEO PF	O (See Section A)	
QUE030104	SEDEO PRO, Back Cushion	XXX
<b>JAY Svnc</b>	ra (See Section B)	
QUE030216	JAY Syncra, Back Cushion	XXX
	ee Section C)	
QUE030054	JAY J3, Back Cushion	XXX
Interfaces		
QUE030107	SEDEO PRO, Interface Only For Back Cushion, Flexible	XXX
QUE030055	JAY J3, Interface Only	XXX
QUE030217	JAY Syncra Interface Only	-
QUE030209	Omit Back Cushion	XXX
SEDEO P	RO Back Size	€
Back Cus	hion Width	
BW38	380 mm, For Effective Back Width 380 mm	-
BW42	420 mm, For Effective Back Width 380 - 420 mm	-
BW46	460 mm, For Effective Back Width 420 - 460 mm	-
BW50	500 mm, For Effective Back Width 460 - 500 mm	-
BW54	540 mm, For Effective Back Width 500 - 540 mm	-
BW56	560 mm, For Effective Back Width 520 - 560 mm	_
Back Cus	hion Height	
	440 mm, For Effective Back Height 510 - 570 mm	-
BH44	500 mm, For Effective Back Height 570 - 630 mm	-
	*	
BH50	560 mm, For Effective Back Height 630 - 700 mm	-
BH50 BH56	560 mm, For Effective Back Height 630 - 700 mm Back Height (From seat pan to top of back)	-
BH50 BH56 <b>Installed</b>		-
BH50 BH56 <b>Installed</b>   BIH51	Back Height (From seat pan to top of back)	_
BH50 BH56 <b>Installed</b> BIH51 BIH54	Back Height (From seat pan to top of back)         510mm (440 mm Back Cushion Height)	-
BH44 BH50 BH56 <b>Installed</b> BIH51 BIH54 BIH57 BIH57_1	Back Height (From seat pan to top of back)510mm (440 mm Back Cushion Height)540mm (440 mm Back Cushion Height)	
BH50 BH56 <b>Installed</b> BIH51 BIH54 BIH57	Back Height (From seat pan to top of back)510mm (440 mm Back Cushion Height)540mm (440 mm Back Cushion Height)570mm (440 mm Back Cushion Height)	
BH50 BH56 Installed BIH51 BIH54 BIH57 BIH57_1	Back Height (From seat pan to top of back)510mm (440 mm Back Cushion Height)540mm (440 mm Back Cushion Height)570mm (440 mm Back Cushion Height)570mm (500 mm Back Cushion Height)	
BH50 BH56 Installed BIH51 BIH54 BIH57 BIH57_1 BIH60	Back Height (From seat pan to top of back)510mm (440 mm Back Cushion Height)540mm (440 mm Back Cushion Height)570mm (440 mm Back Cushion Height)570mm (500 mm Back Cushion Height)600mm (500 mm Back Cushion Height)	
BH50 BH56 Installed BIH51 BIH54 BIH57 BIH57_1 BIH60 BIH63	Back Height (From seat pan to top of back)510mm (440 mm Back Cushion Height)540mm (440 mm Back Cushion Height)570mm (440 mm Back Cushion Height)570mm (500 mm Back Cushion Height)600mm (500 mm Back Cushion Height)630mm (500 mm Back Cushion Height)	

XXX,-

SEDEO P	RO Back Cushion 🕥	€
QUE030116	SEDEO PRO, Back Cushion, Flexible, Deep Contour, Active, Adjustable Straps	-
QUE030117	SEDEO PRO, Back Cushion, Flexible, Extra Deep Contour, Active, Adjustable Straps	XX
SEDEO P	RO Back Cushion Cover	€
QUE030108	Back Cushion Cover, Comfort	-
JAY Syno	cra (Ĉ)	€
JAY Svn	cra Back Width	£
-	rdered a different width than seat pan. Armrest is adjusted to back width ordered.	
BW40	400 mm (Adjustment range 400 mm to 430 mm, Contour Depth 75 mm)	XX
BW46	460 mm (Adustment range 460 mm to 480 mm, Contour Depth 75 mm)	XX
BW51	510 mm (Adjusment range 510 mm to 530 mm, Contour Depth 75 mm)	XX
BW56	560 mm (Adjustment range 560 mm to 585 mm, Contour Depth 75mm)	XX
JAY Syne	cra Back Shell Options And Height Ranges	€
JAY Syncra ba	ack shells are mounted with a minimim 14 cm gap between the bottom of the shell to the seat pan to accommodate t eight can be adjusted in the field within the ranges shown based on the back frame type.	he mechanica
	ra Shell Height	
BH40	400 mm Tall Shell (560 mm to 610 mm Back Height)	XX
BH46	460 mm Tall Shell (610 mm to 660 mm Back Height)	XX
BH51	510 mm TallShell (660 mm to 710 mm Back Height)	XX
BH56	560 mm Tall Shell (710 mm to 760 mm Back Height)	XX
JAY Sync	ra Back Installed Back Height (From Pan to Top of Back)	
BIH56	560 mm (400mm Shell Height)	XX
BIH585	585 mm (400mm Shell Height)	XX
BIH61	610 mm (400mm Shell Height)	XX
BIH61_1	610 mm (460mm Shell Height)	XX
BIH635	635 mm (460mm Shell Height)	XX
BIH66	660 mm (460mm Shell Height)	XX
BIH66_1	660 mm (510mm Shell Height)	XX
BIH685	685 mm (510mm Shell Height)	XX
BIH71	710 mm (510mm Shell Height)	XX
BIH71_1	710 mm (560mm Shell Height)	XX
BIH735	735 mm (560mm Shell Height)	XX
BIH76	760 mm (560mm Shell Height)	XX
JAY Syno	cra Back Upholstery	€
JAY030060	Syncra 3DX Microclimatic	XX
JAY Late	ral Thoracic Swing-Away Supports (Requires Pad, Upholstery and Mount)	€
JAY Later	al Thoracic Support Pads 🛛 🔘	
JAY090021	Lateral Thoracic (L x H) 100 mm x 127 mm - Right	XX
JAY090012	Lateral Thoracic (L x H) 100 mm x 127 mm - Left	XX
JAY090022	Lateral Thoracic (L x H) 100 mm x 152 mm - Right	XX
JAY090013	Lateral Thoracic (L x H) 100 mm x 152 mm - Left	XX
	Lateral Thoracic (L x H) 152 mm x 100 mm - Right	XX
JAY090023		
JAY090023 JAY090014	Lateral Thoracic (L x H) 152 mm x 100 mm - Left	XX

JAY090110 Syncra 3DX Microclimatic

JAY090028	Lateral Thoracic Swing Away Bracket - Right	XXX,-
JAY090019	Lateral Thoracic Swing Away Bracket - Left	XXX,-
<b>JAY Fixed</b>	Lateral Support Accessory Hardware 🔘	
JAY090111	Fixed Lateral Support Accessory (L x H) 90 mm x 140 mm - Right JAY Fixed Lateral Support is adjustable - Syncra Back only to increase the contour depth up to 120 mm - Not available with JAY J3 Back	XXX,-
JAY090112	Fixed Lateral Support Accessory (L x H) 90 mm x 140 mm - Left JAY Fixed Lateral Support is adjustable - Syncra Back only to increase the contour depth up to 120 mm - Not available with JAY J3 Back	XXX,-

C	JAY J3 Ba	ack Size	€
	JAY030111	JAY J3 Back Size, 410 mm	XXX,-
	JAY030112	JAY J3 Back Size, 460 mm	XXX,-
	JAY030113	JAY J3 Back Size, 510 mm	XXX,-

C	JAY J3 Ba	ack, Mid Deep Contour 🔘	
	JAY030042	JAY J3 Back, Mid Deep Contour, Upper Thoracic, Medium, 460 mm	XXX,-

C	JAY J3 Ba	ack, Deep Contour 🕜	€
	JAY030014	JAY J3 Back, Deep Contour, Upper Thoracic, Short, 420 mm	XXX,-
	JAY030021	JAY J3 Back, Deep Contour, Upper Thoracic, Medium, 460 mm	XXX,-
	JAY030027	JAY J3 Back, Deep Contour, Upper Thoracic, Tall, 500 mm	XXX,-

C	<b>JAY J3 In</b>	stalled Back Height (From Pan to Top of Back) 🕥	€
	BIH53	530 mm (420mm Shell Height)	
	BIH56	560 mm (420mm Shell Height)	
	BIH585	585 mm (420mm Shell Height)	
	BIH585_1	585 mm (460mm Shell Height)	
	BIH61	610 mm (460mm Shell Height)	
	BIH61_1	610 mm (500mm Shell Height)	
	BIH635	635 mm (500mm Shell Height)	
	BIH66	660 mm (500mm Shell Height)	

C JAY J3 E	Back, Spine Align Fit Kit 🕜	€
Spine Ali	gn Mini Fit Kit II	
JAY090032	JAY J3 Spine Align Mini Fit Kit II, 410 mm	XXX,-
JAY090033	JAY J3 Spine Align Mini Fit Kit II, 460 mm	XXX,-
JAY090034	JAY J3 Spine Align Mini Fit Kit II, 510 mm	XXX,-
Positioni	ng Boxes	
JAY090035	JAY J3 Back Positioning Box	XXX,-
JAY090036	JAY J3 Back Hardware Box	XXX,-
C JAY J3 E	Back, Chest Strap 🔘	€
JAY090040	JAY J3 Chest Strap, Centre Open Harness, 4 Point Strap, Medium	XXX,-

JAY090041	JAY J3 Chest Strap, Centre Open Harness, 4 Point Strap, Large	XXX,-
JAY090042	JAY J3 Chest Strap, Centre Open Harness, 4 Point Strap, Extra Large	XXX,-

Headrest	Pad O	€
QUE030430	SEDEO, Headrest Pad, Small, (LxH) 240 x 150 mm Only use with SEDEO Headrest Mount	XXX
QUE030431	SEDEO, Headrest Pad, Small, With Cover, (LxH) 240 x 150 mm Only use with SEDEO Headrest Mount	XX
QUP030432	SEDEO, Headrest Pad, Flexible, (LxH) 400 x 110 mm Only use with SEDEO Headrest Mount	XX
WHT030401	Whitmyer, Headrest Pad, Plush, (LxH) 203 x 127 mm Only use with Whitmyer Headrest Mount	XX
WHT030402	Whitmyer, Headrest Pad, Plush, (LxH) 254 x 127 mm Only use with Whitmyer Headrest Mount	XX
WHT030403	Whitmyer, Headrest Pad, Plush, (LxH) 356 x 127 mm Only use with Whitmyer Headrest Mount	XX
WHT030404	Whitmyer, Headrest Pad, Adjust-A-Plush, Small, (LxH) 355 x 76 mm Only use with Whitmyer Headrest Mount	XX
WHT030406	Whitmyer, Headrest Pad, Adjust-A-Plush Pad, Large, (LxH) 460 mm x 127 mm Only use with Whitmyer Headrest Mount	XX

	Mount Choose a Whitmyer Headrest Mount and Headrest Receiver in case you would like to add a in the Special Control section.	€
QUE030433	SEDEO, Headrest Mount	XXX,-
QUE030434	SEDEO, Headrest Mount, With Quick Release	XXX,-
WHT030407	Whitmyer, Headrest Mount, LINX	XXX,-
WHT030408	Whitmyer, Headrest Mount, LINX <sup>2</sup>	XXX,-
WHT030409	Whitmyer, Headrest Mount, AXYS	XXX,-
WHT030410	Whitmyer, Headrest Mount, AXYS Offset	XXX,-
WHT030411	Whitmyer, Headrest Mount, COBRA XTRA Flip Back	XXX,-

Headrest Receiver		€
QUE030120	Headrest Receiver, Backrest Frame Mount	XXX,-

Push Handles		€
QUE030202	Push Handles, Fixed	XXX,-
QUE030200	Omit Push Handles	XXX,-
Seat Rai		€
QUE020085	Seat Rail, Short, For Seat Depth 400 - 540 mm	-
QUE020069	Seat Rail, Long, For Seat Depth 460 - 540 mm Not available SW380mm-SW460mm in combination with SD460mm - SD500mm	XXX,-

Seat Cushion Type	€

SEDEO (See Section D)

	Q700-UP M-F	
QUE020027	SEDEO, Seat Cushion	_
JAY Sync	ra (See Section E)	
QUE020132	JAY Syncra, Seat Cushion	ХХ
Omit (Sele	ect Seat Width And Depth in Section D)	
QUE020110	Omit Seat Cushion	ХХ
SEDEO S	eat Size	€
Seat Cush	ion Width	
SW38	380 mm, For Effective Seat Width 380 mm Minimum seat pan width (outside of seat rail to outside of seat rail) is 460 mm - Cushion will be supplied at selected size	-
SW42	420 mm, For Effective Seat Width 380 - 420 mm Minimum seat pan width (outside of seat rail to outside of seat rail) is 460 mm - Cushion will be supplied at selected size	-
SW46	460 mm, For Effective Seat Width 420 - 460 mm Minimum seat pan width (outside of seat rail to outside of seat rail) is 460 mm - Cushion will be supplied at selected size	-
SW50	500 mm, For Effective Seat Width 460 - 500 mm	-
SW54	540 mm, For Effective Seat Width 500 - 540 mm	-
SW56	560 mm, For Effective Seat Width 520 - 560 mm	-
Seat Cush		
SD40	400 mm, Comes With Cushion Size 460 mm	-
SD42	420 mm, Comes With Cushion Size 460 mm	-
SD44	440 mm, Comes With Cushion Size 460 mm	-
SD46	460 mm, Comes With Cushion Size 500 mm	-
SD48	480 mm, Comes With Cushion Size 500 mm	-
SD50 SD52	500 mm, Comes With Cushion Size 500 mm 520 mm, Comes With Cushion Size 560 mm	-
SD52	540 mm, Comes With Cushion Size 560 mm	-
SEDEO S	eat Cushions (C)	€
QUE020073	SEDEO PRO, Seat Cushion, Profiled, Height 70 mm	_
QUE020076	SEDEO PRO, Seat Cushion, Support Memory, Height 90 mm	XX
SEDEO S	eat Cushion Cover	€
QUE020518	Seat Cushion Cover, Incontinence Protection	XX
QUE020080	Seat Cushion Cover, Comfort	ХХ
SEDEO S	eat Boards	€
QUE020082	SEDEO, Seat Board, Flat, Depth-Adjustable, Cushions Guide At Rear	XX
QUE020083	SEDEO, Seat Pan, 50 mm, Depth-Adjustable, Cushions Guide At Rear	ХХ
QUE020084	SEDEO, Seat Pan, 75 mm, Depth-Adjustable, Cushions Guide At Rear	XX
JAY Syno	cra Seat Size	€
Seat Cush	ion Width	
SW40	400 mm	ХХ
SW43	430 mm	ХХ
SW46	460 mm	XX
SW48	480 mm	XX

		Q700-UP M-F
SW51	510 mm	XXX,-
SW56	560 mm	XXX,-
Seat Cush	nion Depth	
SD40	400 mm	XXX,-
SD43	430 mm	XXX,-
SD46	460 mm	XXX,-
SD48	480 mm	XXX,-
SD51	510 mm	XXX,-
E JAY Syn	cra Seat Cushion 🔿	€
JAY020030	JAY Syncra Cushion with Visco Foam	XXX,-
JAY020031	JAY Syncra Cushion featuring JAY Cryo/Flow Fluid	XXX,-
E JAY Syn	cra Cushion Cover Upholstery	€
JAY020040	Syncra 3DX Microclimatic	XXX,-
JAY020040	Syncra Incontinence Protection	XXX,- XXX,-
V		
	Thigh Supports Not Available With SW 380 mm / 400 mm / 420 mm	€
QUE020342	Knee Support, Lateral, 120 x 120 mm, Swing Away, Right	XXX,
QUE020341	Knee Support, Lateral, 120 x 120 mm, Swing Away, Left	XXX,
QUE020113 QUE020114	Thigh Support, Lateral, Small, 120 x 120 mm, Swing Away, Right Thigh Support, Lateral, Small, 120 x 120 mm, Swing Away, Left	XXX,; XXX,;
	Thigh Support, Lateral, Large, 180 x 120 mm, Removable, Right	^^^,
QUE020121	Not available with QUE040036 Side Guard	XXX,-
QUE020122	Thigh Support, Lateral, Large, 180 x 120 mm, Removable, Left Not available with QUE040036 Side Guard	XXX,-
Armrest	Туре (С)	€
QUP040070	Armrest, Reclining, Multi-Adjustable, Flip Back	-
Arm Pad	s Ø	€
QUE040023	Arm Pad, Integral Foam, 300 mm, Right	-
QUE040024	Arm Pad, Integral Foam, 300 mm, Left	-
QUE040025	Arm Pad, Integral Foam, 400 mm, Right	XXX,
QUE040026	Arm Pad, Integral Foam, 400 mm, Left	XXX,
QUE040029	Omit Arm Pad, Right	XXX,
QUE040030	Omit Arm Pad, Left	XXX,·
Comfort A	Irm Pads	
QUE040204	Arm Pad, Comfort, Padded, PU Coated, 400 mm, Right	XXX,
QUE040203	Arm Pad, Comfort, Padded, PU Coated, 400 mm, Left	XXX,
Hemipleg	ia Arm Pads	
QUE040031	Arm Pad, Hemiplegia, Integral Foam, Right Not available with Tray Table QUE090040 / QUE090046 / QUE110143	XXX,

_			
	QUE050071	Power Centre Mount Legrest, 90° - 180° A	Angle, 165 mm Extension

Not available with Tray Table QUE090040 / QUE090046 / QUE110143

Ø

Side Guard Pads For Armrest, Reclining, Multi-Adjustable, Flip Back

Arm Pad, Hemiplegia, Integral Foam, Left

Side Guard, Mounted On Seat Rail Bracket

Not available with SW380mm/400mm/420mm

**Side Guard Pads For Armrest** 

**Power Centre Mount Legrest** 

QUE040032

QUE040036

XXX,-

€

XXX,-

€

XXX,-

#### Footplates

Pad Ontio	ns	
QUE050073	Footplate, Dual, Height- And Angle-Adjustable, Large, 310 x 170 mm	XXX,-
QUE050072	Footplate, Dual, Height- And Angle-Adjustable, 260 x 150 mm	XXX,-

#### Pad Uptions

QUE050074	Knee Fixation Pad, Integral Foam, Adjustable	XXX,-
QUE050139	Knee Fixation Pad, Soft Foam, Small, Adjustable Shortest distance calf support to knee fixation + 40 mm adjustment	XXX,-
QUE050092	Calf Pad, Padded, Pair	XXX,-

# Positioning Supports & Accessories 🔘

Positioni	ing Supports & Accessories ග්ර	€
QUE090047	Positioning Belt, Aircraft Buckle, 50 x 1300 mm	-
QUE090048	Positioning Belt, Aircraft Buckle, Padded, 50 x 1300 mm	XXX
QUE090052	Chest Strap, 2-Point, Padded	-
QUE090053	Additional Chest Strap, 2-Point, Padded	XXX
QUE090097	Chest Bar, Detachable, Round Pad Not available with Tray Table QUE090040 / QUE090046 / QUE110143	XX
QUE090098	Chest Bar, Detachable, Flat Pad, 200 x 100 mm Not available with Tray Table QUE090040 / QUE090046 / QUE110143	XX
QUE090110	Rear View Mirror, Right	XXX
QUE090118	Rear View Mirror, Left	XXX
QUE090122	Transfer Bar Not available with Knee Support	XX
QUE090600	Black Utility Backpack (Requires Push Handles)	XXX
QUE090172	Ram Mount Phone	XXX
QUE090173	Ram Mount Tablet	XXX
QUE090174	Ram Mount Cup Holder	XXX
QUE090175	Reflectors (Backrest shroud mounted)	XXX

#### Tray Table (Mounted Opposite Joystick)

QUE090040	Tray Table, Width-Adjustable, Swing Away	XXX,-
QUE090046	Tray Table, Half-Side, Swing Away	XXX,-
Tray Table	Accessories	
QUE090125	Partial Padding For Tray Table Not available with QUE090046 Tray Table, Half-Side, Swing Away	XXX,-
QUE090126	Raised Edges, Acrylic For Tray Table Not available with QUE090046 Tray Table, Half-Side, Swing Away	XXX,-

# **JOYSTICKS / ELECTRONICS**

Romoto	Joystick – R-Net (C)	€
QUE110017	Remote Joystick, R-Net, Colour LCD	t
QUE110017	Remote Joystick, R-Net, Colour LCD, Heavy Duty	- XXX,-
QUE110013	Remote Joystick, R-Net, Colour LCD, Heavy Duty Remote Joystick, R-Net, High Resolution Colour LCD, Advanced, Infrared Control Included	×××,- XXX,-
QUE110013	Remote Joystick, R-Net, High Resolution Colour LCD, Advanced, Infrared And Bluetooth Control Included	XXX,-
QUE110019	Omit Remote Joystick, R-Net	XXX,-
Joystick	Mounting (C)	€
QUE110050	Joystick Mounting, Fixed	_
QUE110056	Joystick Mounting, Parallel Swing Away, Capsulated	XXX,-
Joystick	Mounting Location	€
QUE110052	Joystick Mounting Location, Right	-
QUE110053	Joystick Mounting Location, Left	-
Display I	Language Selection	€
QUE119000	German	
QUE119001	English	
QUE119002	French	
QUE119003	Spanish	
QUE119004	Portuguese	
QUE119005	Italian	
QUE119006	Dutch	
QUE119008	Norwegian	
QUE119009	Swedish	
QUE119010	Greek	
QUE119011	Finnish	
QUE119012	Czech	
QUE119013	Slovak	
QUE119014	Polish	
QUE119015	Danish	

Joystick	Knobs (Optional) 🔘	€
QUE090505	Joystick Knob, Golf Ball, Ø 42 mm	XXX,-
QUE090506	Joystick Knob, T-Bar, 82 mm Wide	XXX,-
QUE090507	Joystick Knob, Soft Ball, Ø 70 mm	XXX,-
QUE090508	Joystick Knob, Ball, Ø 35 mm	XXX,-
QUE090045	Joystick Knob, Allround, Ball, Ø 48 mm	XXX,-
QUE090509	Joystick Knob, Chin Cup, Ø 37 mm	XXX,-
QUE090512	Joystick Knob, Stick, 80 x 15 mm	XXX,-

QUE090511	Joystick Knob, Mushroom, Ø 45 mm	XXX,-
Electroni	c Programmers – R-Net (C)	€
QUE090066	R-Net PC Programmer With Dongle	XXX,-
QUE090000	Wireless Programmer - WI-FI Dongle	XXX,-
Power M	odules – R-Net Ø	€
QUE110003	Power Module, R-Net, 90 A	XXX,-
QUE110003	Power Module, R-Net, 120 A	XXX,-
Seating	Lighting Module Control – R-Net (C)	€
QUE110031	Lighting Module, R-Net	XXX,-
QUE110033	Actuator Control Module CxSM, R-Net	XXX,-
Attendan	t Controls (C)	€
QUE110021	Attendant Control, Dual	XXX,-
QUE110020	Joystick Mounted As Attendant Control Choose also Remote Joystick	XXX,-
Attendant	Mounting Location	
QUE110025	Attendant Mounting Location, Push Handle, Right	-
QUE110026	Attendant Mounting Location, Push Handle, Left	-
Table Top	o Contols ග්ර	€
QUE110143	Table Top Control, LCD, Centre Tray Mounted	
Tray Table	Mounting Location	
QUE110080	Tray Table Mounting Location, Left	
QUE110081	Tray Table Mounting Location, Right	
Memory	Seating and Pressure Relief Alert	€
Biometric Rep Seated (Lifted	ositioning, includes Memory Seating for 6 positions, Stand UP, Pressure Relief Relax, Lie Down Supine, Transfer (Anterior Tilt), ), Seated.	Memory
QUE190001	Biometric Repositioning (Includes Memory Seating)	
Pressure Relie with CTRL+5.	of Alert and Recording (PRAR) - Programmable reminder to assist users to use their Pressure Relief Memory Seat Position, in co	ombination
QUE190004	PRAR Enabled (Factory Set To Relax Axis, Duration 1 Minute)	
#1 Ctrl+5	Switch Box Options (C)	€
QUE110043	#1 Ctrl+5 Switch Box With Free Assignable Functions	XXX,-
QUE110179	#1 Ctrl+5 Switch Box With Free Assignable Functions And Switch-It Remote Seating To achieve full functionality of the Remote Seating, it is required to download the app from AppleStore (iOS) or Playstore (Adroid) and install it on a smartphone or tablet. Further information and instructions about the Remote Seating App can be found at www. SunriseMedical.com.	
#1 Ctrl+5 \$	Switch Box Mounting Location	
QUE110180	#1 Ctrl+5 Switch Box Mounting Location, Behind Joystick If combined with Attendant Control, Ctrl+5 will be mounted to the armrest	XXX,-
QUE110181	#1 Ctrl+5 Switch Box Mounting Location, Opposite Joystick If combined with Attendant Control, Ctrl+5 will be mounted to the armrest Not available with Tray Table QUE090040 / QUE090046 / QUE110143	XXX,-
#1 Ctrl+5 \$	Switch Type	
QUE110175	#1 Ctrl+5 Switch Type With Push Buttons	XXX,-
QUE110176	#1 Ctrl+5 Switch Type With Toggle Switches	XXX,-

	i Switch Box Options 🔘	€
QUE110220	#2 Ctrl+5 Switch Box With Free Assignable Functions	XXX,-
#2 Ctrl+5	Switch Box Mounting Location	
QUE110222	#2 Ctrl+5 Switch Box Mounting Location, Opposite Joystick If combined with Attendant Control, Ctrl+5 will be mounted to the armrest Not available with Tray Table QUE090040 / QUE090046 / QUE110143	XXX,-
#2 Ctrl+5	Switch Type	
QUE110226	#2 Ctrl+5 Switch Type With Push Buttons	XXX,-
QUE110227	#2 Ctrl+5 Switch Type With Toggle Switches	XXX,-
ODEOLA		
SPECIA	L CONTROLS	1
	nput Control Modules – R-Net ර INI2 mount and input device in sections below, and choose switches in section F.	€
QUE110116	OMNI2 Input Control Module, R-Net, Bluetooth, Infrared Remote Full VGA Display, with separate input box with Bluetooth, Infrared, USB charger and speaker for specialty input devices	XXX,-
QUE110117	OMNI2 Input Control Module, R-Net, Scanning Mode, Bluetooth, Infrared Remote Full VGA Display, with separate input box with Bluetooth, Infrared, USB charger and speaker for specialty input devices	XXX,-
QUE110118	OMNI2 Input Control Module, R-Net, Scanning Mode, Traction Control System (GYRO Technology), Bluetooth, Infrared Remote Full VGA Display, with separate input box with Bluetooth, Infrared, USB charger and speaker for specialty input devices	XXX,-
QUE110008	Programming Service Not Discountable	XXX,-
Choose ON	<b>Module Mount</b> INI2 mount and input device in sections below, and choose switches in section F. n standard joystick selection, it must be mounted opposite side.	€
0115440440	OMNI2 Module, Fixed Mount, Right	-
QUE110119	OMNI2 Module, Fixed Mount, Left	_
QUE110119	Olviniz Module, Fixed Modult, Left	
	OMNI2 Module, Swing Away Mount, Right	XXX,-

#### **Proportional Input Devices**

	•	
QUE110301	Hand Control, Switch-It MicroGuide	XXX,-
QUE110302	Hand Control, Switch-It MicroPilot	XXX,-
QUE110304	Hand Control, Switch-It VersaGuide	XXX,-
QUE110305	Hand Control, Switch-It VersaGuide EZ Not with QUE090512 Joystick Knob, Stick, 80 x 15 mm, QUE090511 Joystick Knob, Mushroom, Ø 45mm, QUE090506 Joy- stick Knob, T-Bar, 82 mm wide	XXX,-
QUE110306	Hand Control, Allround Joystick	XXX,-
QUE110307	Hand Control, Allround Joystick Light Only use with default joystick knob or joystick knob, Allround, Ball Ø 48 mm	XXX,-
QUE110308	Hand Control, Allround Joystick Heavy Duty	XXX,-
QUE110309	Hand Control, Allround Joystick, R-Net Bus Enabled OMNI2 module not required, obligated to have master R-Net module	XXX,-
QUE110310	Hand Control, Allround Joystick Light, R-Net Bus Enabled OMNI2 module not required, obligated to have master R-Net module	XXX,-
QUE110311	Hand Control, Allround Joystick Heavy Duty, R-Net Bus Enabled OMNI2 module not required, obligated to have master R-Net module	XXX,-

XXX,-

#### Proportional Input Devices, Price Inclusive OMNI2 Module and Traction Control System (GYRO Technology)

Choose OMNI2 mount and input device in sections below, and choose switches in section F.

QUE110044	Hand Control, Switch-It MicroGuide	XXX,-
QUE110045	Hand Control, Switch-It MicroPilot	XXX,-
QUE110047	Hand Control, Switch-It VersaGuide	XXX,-
QUE110048	Hand Control, Switch-It VersaGuide EZ Not with QUE090512 Joystick Knob, Stick, 80 x 15 mm, QUE090511 Joystick Knob, Mushroom, Ø 45mm, QUE090506 Joy- stick Knob, T-Bar, 82 mm wide	XXX,-
QUE110049	Hand Control, Allround Joystick	XXX,-
QUE110059	Hand Control, Allround Joystick Light Only use with default joystick knob or joystick knob, Allround, Ball Ø 48 mm	XXX,-
QUE110060	Hand Control, Allround Joystick Heavy Duty	XXX,-

Hand Co	ntrol Mounting Platforms 🕜	€	
QUE110342	Hand Control Mounting, Link-It To The Space Disk, Hand Tray Only for Micro Series joystick	XXX,-	
Hand Con	trol Mounting Position		
QUE110350	Hand Control Mounting, Link-It To The Armrest, Fixed Not with Control 5-Switch Box behind joystick QUE110180	XXX,-	
QUE110353	Hand Control Mounting, Link-It To The Armrest, Swing Away Not with Control 5-Switch Box behind joystick QUE110180	XXX,-	
Hand Con	Hand Control Mounting Location		
QUE110362	Hand Control Mounting Location, Right	XXX,-	

QUE110361 Hand Control Mounting Location, Left

Head Co	ntrol 🕜 For switch selection see Section F. Choose a Whitmyer Headrest Mount on previous pages.	€
Proportio	nal Input Devices	
QUE110370	Head Control, Switch-It Dual Pro, 3-Way Proportional, Facial Pads	XXX,-
QUE110371	Head Control, Switch-It Dual Pro, 3-Way Proportional Head Array, Spot Pads	XXX,-
<b>Proportional Input Devices, Price Inclusive OMNI2 Module And Traction Control System (GYRO Technology)</b> Choose OMNI2 mount and input device in sections below, and choose switches in section F.		
QUE110061	Head Control, Switch-It DualPro, 3-Way Proportional, Facial Pads, 140 x 50 mm	XXX,-

202110001	nodu oontrol, ownen it Buan to, o way hoportional, rublar ado, rio x oo min	/////
QUE110062	Head Control, Switch-It DualPro, 3-Way Proportional, Spot Pads, Ø 50 mm	XXX,-

#### Chin Control 🔿

#### **Proportional Input Devices**

QUE110470	Chin Control, Switch-It MicroGuide	XXX,-
QUE110471	Chin Control, Switch-It MicroPilot	XXX,-
QUE110472	Chin Control, Switch-It VersaGuide	XXX,-
QUE110473	Chin Control, Switch-It VersaGuide EZ Not with QUE090512 Joystick Knob, Stick, 80 x 15 mm, QUE090511 Joystick Knob, Mushroom, Ø 45mm, QUE090506 Joystick Knob, T-Bar, 82 mm wide	XXX,-
QUE110474	Chin Control, Allround Joystick	XXX,-
QUE110475	Chin Control, Allround Joystick Light Only use with default joystick knob or joystick knob, Allround, Ball Ø 48 mm	XXX,-

XXX,-

QUE110476	Chin Control, Allround Joystick, R-Net Bus Enabled OMNI2 module not required, obligated to have master R-Net module	XXX,-
QUE110477	Chin Control, Allround Joystick Light, R-Net Bus Enabled (6) (3) Only use with default joystick knob or joystick knob, Allround, Ball Ø 48 mm OMNI2 module not required, obligated to have master R-Net module	XXX,-

#### Proportional Input Devices, Price Inclusive OMNI2 Module And Traction Control System (GYRO Technology)

Choose OMNI2 mount and input device in sections below, and choose switches in section F.

QUE110070	Chin Control, Switch-It MicroGuide	XXX,-
QUE110071	Chin Control, Switch-It MicroPilot	XXX,-
QUE110072	Chin Control, Switch-It VersaGuide	XXX,-
QUE110073	Chin Control, Switch-It VersaGuide EZ Not with QUE090512 Joystick Knob, Stick, 80 x 15 mm, QUE090511 Joystick Knob, Mushroom, Ø 45mm, QUE090506 Joystick Knob, T-Bar, 82 mm wide	XXX,-
QUE110074	Chin Control, Allround Joystick	XXX,-
QUE110075	Chin Control, Allround Joystick Light Only use with default joystick knob or joystick knob, Allround, Ball Ø 48 mm	XXX,-

#### Chin Control Mounting (

QUE110480	Chin Control Mounting, Link-It To Chin Harness, Small If you need switches mounted on the harness, you can only use Allround Joystick	XXX,-
QUE110481	Chin Control Mounting, Link-It To Chin Harness, Large If you need switches mounted on the harness, you can only use Allround Joystick	XXX,-
QUE110483	Chin Control Mounting, Link-It To Manual Chin Boom, Backrest Mount, Right	XXX,-
QUE110484	Chin Control Mounting, Link-It To Manual Chin Boom, Backrest Mount, Left	XXX,-
QUE110485	Chin Control Mounting, Link-It To Power Chin Boom, Backrest Mount, Right	XXX,-
QUE110486	Chin Control Mounting, Link-It To Power Chin Boom, Backrest Mount, Left	XXX,-
QUE110487	Chin Control Mounting, Link-It To Headrest, Swing Away, Left	XXX,-
QUE110488	Chin Control Mounting, Link-It To Headrest, Swing Away, Right	XXX,-
Link-It Ext	ension Kit	
QUE110590	Link-It Extension Kit, Base Module, 100 mm Extension Tube, 5 Cable Clips	XXX,-

QUE110591 Link-It Extension Kit, Base Module, 150 mm Extension Tube, 5 Cable Clips	202110000	
	QUE110591	Link-It Extension Kit, Base Module, 150 mm Extension Tube, 5 Cable Clips

Sip 'N Puf	<b>f</b> For switch selection see Section F.	€
QUE110510	Sip 'N Puff With Link-It Hardware, Swing Away Mount To The Headrest	XXX,-
	Price Inclusive OMNI2 Module And Traction Control System (GYRO Technology) 2 mount and input device in sections below, and choose switches in section F.	
QUE110076	Sip 'N Puff With Link-It Hardware, Swing Away Mount To The Headrest	XXX,-
	Sip 'N Puff With Link-It Hardware, Swing Away Mount To The Headrest	

Price inclusi	ve OMNI2 Module and Dual Control. switch attached to shroud with Velcro. Available for DE market only. Choose OMNI2 and dual mounting location.	
QUE110189	munevo DRIVE Set	
Software	Upgrades (Optional)	
QUE110190	Software Upgrade For The Control Of End Devices (Android)	
QUE110199	Software Upgrade For Controlling End Devices (PC, Mac, iOS, Linux)	
QUE110200	Option For The Control Of Additional End Devices	
QUE110203	Software Upgrade For Environment Control Via Infrared (TV)	
Acessorie	s (Optional)	
QUE090187	Glasses Frame, Colour Brown (For own prescription lenses)	

QUE090188 Glasses Frame, Colour Grey (For own prescription lenses)

€

E	Switches	O Select 1 switch and mounting position accordingly. For a second switch please use #2 Switch Selection
	part. Single fund	ction for Special Input Devices.

#### #1 Switch Selection ①

QUE110611	#1 Single Switch, Ø 64 mm, Black	XXX,-
QUE110612	#1 Single Switch, Ø 64 mm, Red	XXX,-
QUE110613	#1 Single Switch, Ø 64 mm, Green	XXX,-
QUE110523	#1 Egg Switch – Black	XXX,-
QUE110524	#1 MicroLite Switch – Black	XXX,-
QUE110651	#1 Single Switch, Ø 30 mm, Black	XXX,-
QUE110654	#1 Single Switch, Ø 30 mm, Blue	XXX,-
QUE110653	#1 Single Switch, Ø 30 mm, Green	XXX,-
QUE110652	#1 Single Switch, Ø 30 mm, Red	XXX,-
QUE110655	#1 Single Switch, Ø 30 mm, Yellow	XXX,-
QUE110534	#1 Twister Switch – Black	XXX,-
QUE110535	#1 Twister Switch – Green	XXX,-
QUE110536	#1 Twister Switch – Red	XXX,-

#### **#1 Switch Mounting**

QUE110560	#1 Switch Mounting, Link-It To The Hand Control Not with HD Allround Joystick or Space Disk mount	XXX,-
QUE110566	#1 Switch Mounting, Link-It To The Armrest (Opposite side as the Hand Control) Armrest rail mount	XXX,-
QUE110561	#1 Switch Mounting, Link-It To The Headrest	XXX,-
QUE110563	#1 Switch Mounting, Link-It To The Seat Rail Operated by knee, if two switches selected, one mounted on the right side, one on the left	XXX,-
QUE110565	#1 Switch Mounting, Link-It To Chin Boom No left / right switch selection required	XXX,-
QUE110569	#1 Omit Switch Mounting Switches attached loose	XXX,-

#### **#1 Mounting Location**

	Suiteboo Only for Allround Jourtick, manimum 2 collectable	, , , , , , , , , , , , , , , , , , , ,
OUF110571	#1 Switch Mounting Location, Left	XXX
QUE110572	#1 Switch Mounting Location, Right	XXX,-

#I Satellite	Switches	Unly for	Allround	JOYSTICK,	maximum 2	selectable	

QUE110537	#1 Satellite Switch – Black	XXX,-
QUE110538	#1 Satellite Switch – Green	XXX,-
QUE110539	#1 Satellite Switch – Red	XXX,-

#### #2 Switch Selection ①


QUE110631	#2 Single Switch, Ø 64 mm, Black	XXX,-
QUE110632	#2 Single Switch, Ø 64 mm, Red	XXX,-
QUE110633	#2 Single Switch, Ø 64 mm, Green	XXX,-
QUE110088	#2 Egg Switch – Black	XXX,-
QUE110089	#2 MicroLite Switch – Black	XXX,-
QUE110671	#2 Single Switch, Ø 30 mm, Black	XXX,-
QUE110674	#2 Single Switch, Ø 30 mm, Blue	XXX,-
QUE110673	#2 Single Switch, Ø 30 mm, Green	XXX,-
QUE110672	#2 Single Switch, Ø 30 mm, Red	XXX,-
QUE110675	#2 Single Switch, Ø 30 mm, Yellow	XXX,-

QUE110095	#2 Twister Switch – Black	XXX,-
QUE110096	#2 Twister Switch – Green	XXX,-
QUE110097	#2 Twister Switch – Red	XXX,-
#2 Switch	Mounting	
QUE110098	#2 Switch Mounting, Link-It To The Hand Control Not with HD Allround Joystick or Space Disk mount	XXX,-
QUE110099	#2 Switch Mounting, Link-It To The Armrest (Opposite side as the Hand Control) Armrest rail mount	XXX,-
QUE110100	#2 Switch Mounting, Link-It To The Headrest	XXX,-
QUE110104	#2 Switch Mounting, Link-It To The Seat Rail Knee, if 2 switches selected only left and right mount	XXX,-
QUE110105	#2 Switch Mounting, Link-It To Chin Boom No left / right switch selection required	XXX,-
QUE110106	#2 Omit Switch Mounting Switches attached loose	XXX,-
#2 Switch	Mounting Location	
QUE110108	#2 Switch Mounting Location, Right	XXX,-
QUE110107	#2 Switch Mounting Location, Left	XXX,-
#2 Satellit	te Switches Only for Allround Joystick, maximum 2 selectable	
QUE110111	#2 Satellite Switch – Black	XXX,-
QUE110112	#2 Satellite Switch – Green	XXX,-
QUE110113	#2 Satellite Switch – Red	XXX,-
Multi-Fun	ction Switches Used in combination with Assignable Button programming.	
QUE110550	Mini 2 Button (Stereo Plug) Attached loose, when ordered. No Link-It fixation possible	XXX,-
QUE110551	Mini 2 Button (Dual Mono Plug) Attached loose, when ordered. No Link-It fixation possible	XXX,-
QUE110552	Mini 4 Button InLine (DB9 Connector) Attached loose, when ordered. No Link-It fixation possible	XXX,-
QUE110554	4-Way Toggle Switched Joystick	XXX,-
Accessor	ies	
QUE110580	Mono Extension Cable (3.5 mm Jack Socket) (2 m)	XXX,-
QUE110581	Stereo Extension Cable (3.5 mm Jack Socket) (2 m)	XXX,-
QUE110582	Extension Cable DB9 (1 m)	XXX,-
QUE110583	Y-Cable, 2 Female Mono To 1 Male Stereo	XXX,-

Safety Devices 🔘		€
QUE090147	Remote Stop Switch (30 m Activation Range, Fit Via OBC Port)	XXX,-

# Drive Wheels, Castor Wheels & Mudguards














# LED Lights & Indicators





# Chargers






# **Power Seating Options**



#### SEDEO PRO, JAY Syncra Backs & JAY Laterals



#### **JAY J3 Back**



Seat Width in mm	Mid Deep Contour JAY030042	<b>Deep Contour</b> JAY030014/21/27
	Maximum User	Trunk Width in mm
360	280	280
410	330	330
460	380	380
510	430	430

# JAY J3 Back, Spine Align Fit Kit & Positioning Boxes





# JAY J3 Back, Chest Strap



WHT030409


WHT030404-WHT030406

#### Headrest Pads & Headrest Mounts









QUE030432

4

WHT030401-WHT030403

WHT030408





# SEDEO & JAY Syncra Seat Cushion




# Armrest Types & Arm Pads



#### **Power Centre Mount Legrest**



# Positioning Supports & Accessories



# Remote Joystick – R-net & Joystick Mounting



# QUE090505 QUE090045 QUE090507 QUE090507 QUE090509 QUE090512 QUE090511 QUE090506 QUE090507 QUE090509 QUE090512 QUE090511 QUE090506

#### **Electronic Programmers – R-net**

**Joystick Knobs** 



# Power Module – R-net & Seating / Lighting Module Control – R-net



#### **Attendant & Table Top Controls**



## #1 Ctrl+5 Switch Box & #2 Ctrl+5 Switch Box



# **OMNI2 Input Control Modules**



#### **Hand Control**



4





### Hand Control Mounting Platforms



### **Head Control**

QUE110370, QUE110371



QUE110472, QUE110473

4


#### **Chin Control**



#### QUE110475, QUE110477



# **Chin Control Mounting**







QUE110471

QUE110487/471










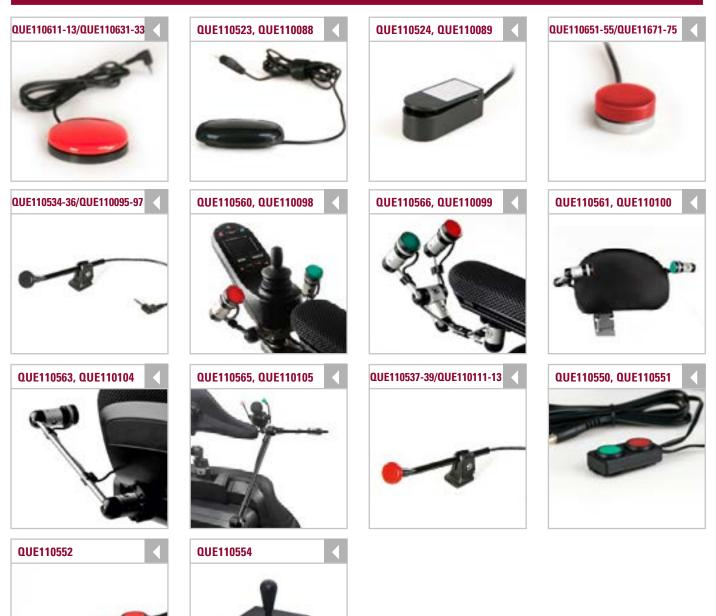






### **Switches**

-





Q700-UP M/F with SEDEO PRO ADVANCED	€
Base Price	00,000.00
Total Of Additional Equipment	
Packaging And Transport	
Exclusive VAT	
VAT	
Total Price	

Date			Signature
Day	Month	Year	



#### Sunrise Medical GmbH

Kahlbachring 2-4 D-69254 Malsch/HD Phone: +49 (0) 72 53 / 9 80-0 Fax: +49 (0) 72 53 / 9 80-222 E-Mail: export@sunrisemedical.de www.SunriseMedical.eu